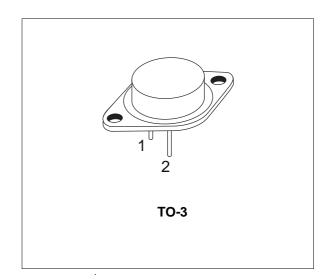


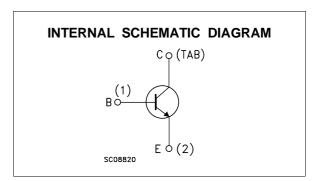
SILICON NPN POWER TRANSISTOR

 STMicroelectronics PREFERRED SALESTYPE

DESCRIPTION

The MJ802 is a silicon Epitaxial-Base power transistor mounted in Jedec TO-3 metal case. It is intended for general purpose power amplifier and switching applications.





ABSOLUTE MAXIMUM RATINGS

Symbol	Parameter	Value	Unit
V _{CEO}	Collector-emitter Voltage (I _B = 0)	90	V
V _{CBO}	Collector-base Voltage (I _E = 0)	100	V
Vево	Emitter-Base Voltage (Ic = 0)	4	V
Ic	Collector Current	30	А
I _B	Base Current	7.5	А
Ptot	Total Dissipation at T _c ≤ 25 °C	200	W
T _{stg}	Storage Temperature	-65 to 200	°C
Tj	Max. Operating Junction Temperature	200	°C

October 2003

THERMAL DATA

R _{thj-case}	Thermal Resistance Junction-case	Max	0.875	°C/W	
-----------------------	----------------------------------	-----	-------	------	--

ELECTRICAL CHARACTERISTICS ($T_{case} = 25$ °C unless otherwise specified)

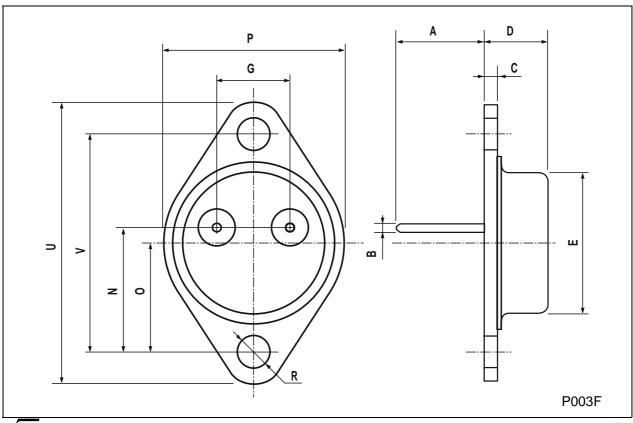
Symbol	Parameter	Test (Conditions	Min.	Тур.	Max.	Unit
Ісво	Collector Cut-off Current (I _E = 0)	V _{CB} = 100 V V _{CB} = 100 V	T _{case} = 150 °C			1 5	mA mA
I _{EBO}	Emitter Cut-off Current (I _C = 0)	V _{EB} = 4 V				1	mA
$V_{\text{CEO}(\text{sus})^*}$	Collector-Emitter Sustaining Voltage (I _B = 0)	I _C = 200 mA		90			V
$V_{CER(sus)^*}$	Collector-emitter Sustaining Voltage $(R_{BE} = 100 \Omega)$	I _C = 200 mA		100			V
$V_{CE(sat)^*}$	Collector-Emitter Saturation Voltage	I _C = 7.5 A	$I_B = 0.75 A$			0.8	V
V _{BE(sat)} *	Base-Emitter Saturation Voltage	I _C = 7.5 A	I _B = 0.75 A			1.3	V
V _{BE} *	Base-Emitter Voltage	I _C = 7.5 A	V _{CE} = 2 V			1.3	V
h _{FE} *	DC Current Gain	I _C = 7.5 A	V _{CE} = 2 V	25		100	
f⊤	Transition Frequency	I _C = 1 A f = 1 MHz	V _{CE} = 10 V	2			MHz

^{*} Pulsed: Pulse duration = 300 μs, duty cycle 1.5 %

2/4

TO-3 MECHANICAL DATA

DIM.	mm			inch			
	MIN.	TYP.	MAX.	MIN.	TYP.	MAX.	
А	11.00		13.10	0.433		0.516	
В	0.97		1.15	0.038		0.045	
С	1.50		1.65	0.059		0.065	
D	8.32		8.92	0.327		0.351	
Е	19.00		20.00	0.748		0.787	
G	10.70		11.10	0.421		0.437	
N	16.50		17.20	0.649		0.677	
Р	25.00		26.00	0.984		1.023	
R	4.00		4.09	0.157		0.161	
U	38.50		39.30	1.515		1.547	
V	30.00		30.30	1.187		1.193	



3/4

Information furnished is believed to be accurate and reliable. However, STMicroelectronics assumes no responsibility for the consequences of use of such information nor for any infringement of patents or other rights of third parties which may result from its use. No license is granted by implication or otherwise under any patent or patent rights of STMicroelectronics. Specification mentioned in this publication are subject to change without notice. This publication supersedes and replaces all information previously supplied. STMicroelectronics products are not authorized for use as critical components in life support devices or systems without express written approval of STMicroelectronics.

The ST logo is a trademark of STMicroelectronics.

All other names are the property of their respective owners.

© 2003 STMicroelectronics - All Rights reserved STMicroelectronics GROUP OF COMPANIES

Australia - Belgium - Brazil - Canada - China - Czech Republic - Finland - France - Germany - Hong Kong - India - Israel - Italy - Japan - Malaysia - Malta - Morocco - Singapore - Spain - Sweden - Switzerland - United Kingdom - United States.

http://www.st.com

47/